Characteristics

Armrests R6

Adjustable height.
They have soft padding. Available in two colors: black or white. 3D armrest available on special request.



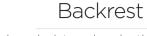
Lumbar profile

Adjustable height. Provides optimal back support.



Headrest

Integrated with the backrest.
Upholstered pad.



High, upholstered on both sides with Runner mesh.



Synchro Plus SF2 Plus mechanism

The backrest tilts in joint motion with the seat, and can be locked in 1 of 4 positions. The resistance of the chair is adjustable. The chair has seat depth adjustment and an Anti-Shock function.



Depending on the version, the base comes in as many as 3 colors - black, white, and chrome. The standard chair is fitted with soft and silent wheels.

Rolling base





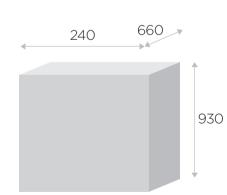


Dimensions



Seat: 500 (width) x 450-500 (depth)

Packaging





Guarantee

The product is subject to 3-year door-to-door guarantee for maximum customer satisfaction.






1282

All dimensions in millimeters. The nominal dimension may be slightly different depending on the product configuration. The tolerance of dimensions between products of the same configuration is +/- 5 mm.

Mike



www.pohodlnyinterier.cz info@pohodlnyinterier.cz

